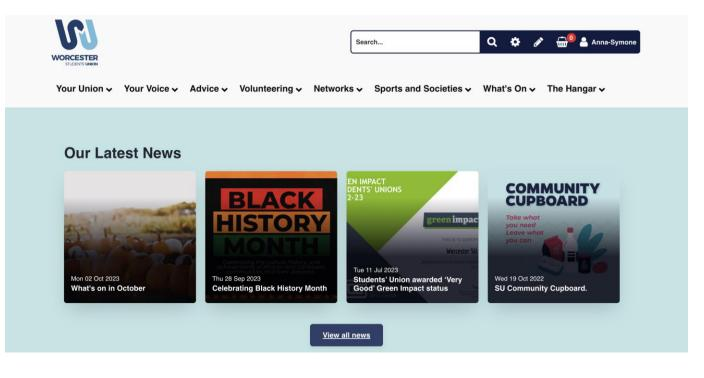


Step By Step Guide How to Log volunteering hours

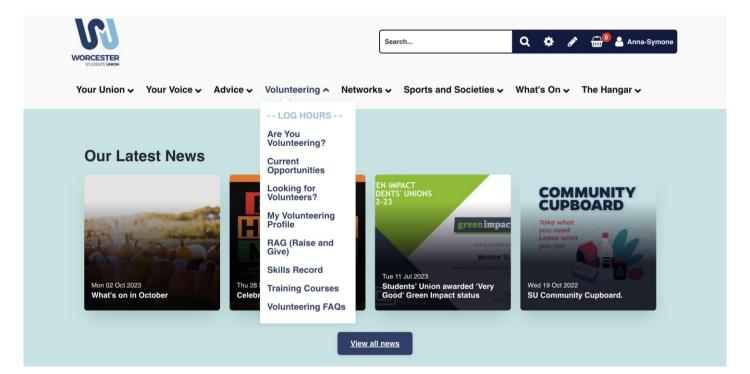
1. Head to <u>worcsu.com</u> and log in







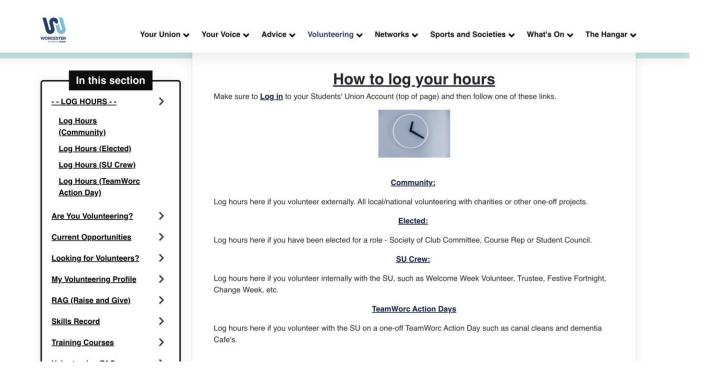
2. Click the "Volunteering" tab and click " - - Log Hours - -"







3. The following screen will then appear. Click
Community, Elected,
SU Crew or TeamWorc
Action Days depending on what role you did







4. For this example we have clicked Community. Once here, click "add community Project"

Your Union 🗸 Your Voice 🗸 Advice 🗸 Volunteering 🗸 Networks 🗸 Sports and Societies 🗸 What's On 🗸 The Hangar 🗸

In this section --LOG HOURS -- Log Hours (Community) Log Hours (Elected)

Home / Volunteering / -- LOG HOURS -- / Log Hours (Community)

Log Hours (Community)

Remember! - <u>You MUST leave a staff contact name + number</u> (or email if this is not available), so that we can verify your hours with them. *If you do not, your hours may be removed from the system*





6. Follow the instructions on the screen and click "add" at the bottom of the screen

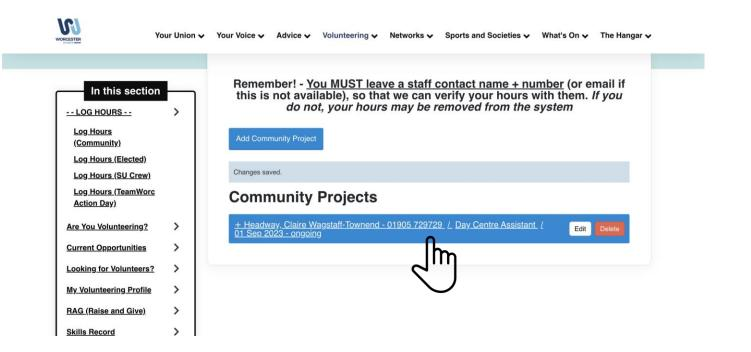
VORCESTER Yo	our Union 🗸 You	Voice 🗸 Advice 🗸 Volunteering 🗸 Netw	works 🗸 Sports and Soc	cieties 🗸 What's On 🗸 🛛	Γhe Hangar ✔
Log H	lours	Organisation + Staff Contact Name and Nu For example: Headway, Claire Wagstaff-Townen 729729			
In this section	>	Project *	<u>nam</u> ur f fro	n <u>e + number</u> (or em hours with them. If the system	ail if you
<u>Log Hours (Elected)</u> <u>Log Hours (SU Crew)</u> <u>Log Hours (TeamWorc</u> <u>Action Day)</u>		Dates * (dd/MM/yyy) → (dd/MM/yyy) End date	∋ is optional		
Are You Volunteering?	>	Add Cancel			
Current Opportunities	>		<u>الم معمد الم</u>		

-





7. Once you have clicked "add", this screen will appear. Click the project/role you have created







8. Then click "Log Hours"

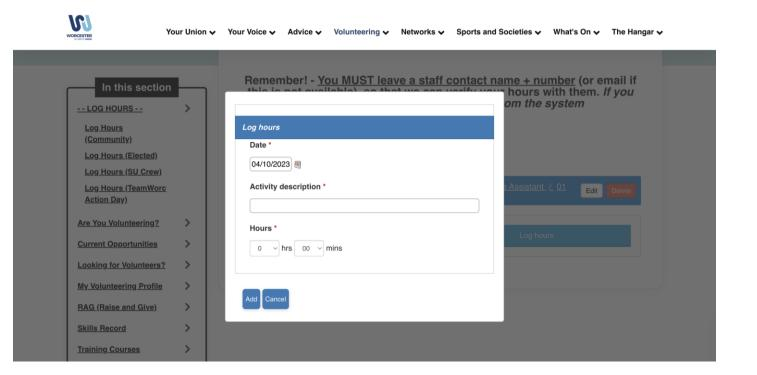
))

WORCESTER	Your Union 🗸	Your Voice 🗸 Advice 🗸 Volunteering 🗸 Networks 🗸 Sports and Societies 🗸 What's On 🗸 The Hangar 🗸
In this section	n >	Remember! - <u>You MUST leave a staff contact name + number</u> (or email if this is not available), so that we can verify your hours with them. <i>If you do not, your hours may be removed from the system</i>
(Community) Log Hours (Elected)		Add Community Project
Log Hours (SU Crew)		Changes saved.
<u>Log Hours (TeamWor</u> <u>Action Day)</u>	c	Community Projects
Are You Volunteering?	>	Edit Delete
Current Opportunities	>	
Looking for Volunteers	2 >	Add skill Log hours
My Volunteering Profile	· >	Add a log entry for this activity
RAG (Raise and Give)	>	
Skills Record	>	
Training Courses	>	





9. Complete the fields as required and click "add" at the bottom



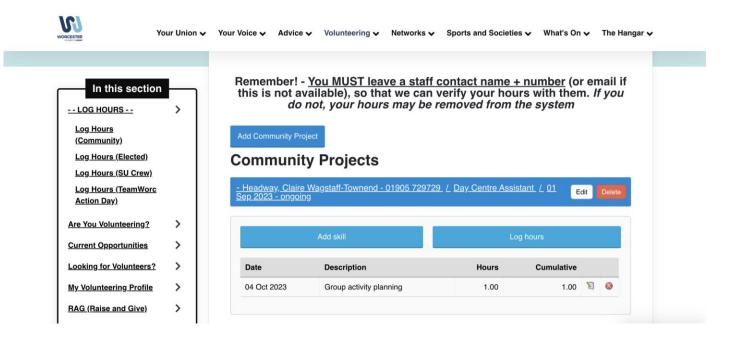




#TeamWorc Action and RAG

www.worcsu.com

10. Your hours will start appearing here.



To add more hours, repeat steps 7-10

You can also add multiple roles, just repeat these 19 step sagai

